


Data Sheet N1338, Rev. D

MBR15200S

RoHS HF

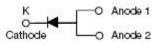
MBR15200S SCHOTTKY RECTIFIER



Features

- Designed as Bypass Diodes for Solar Panels
- High Forward Surge Capability
- Ultra Low Forward Voltage Drop
- Excellent High Temperature Stability
- Terminals finish: 100% Pure Tin
- This is a Halogen Free Device
- All SMC parts are traceable to the wafer lot
- Additional testing can be offered upon request

Circuit Diagram



Applications

- Switching power supply
- Converters
- Free-Wheeling diodes
- Reverse battery protection

Maximum Ratings(limiting values, at 25 °C unless otherwise specified)

Characteristics	Symbol	Condition	Max.	Units
Peak Repetitive Reverse Voltage Working Peak Reverse Voltage DC Blocking Voltage	V _{RRM} V _{RWM} V _R	-	200	V
Average Rectified Forward Current	I _{F (AV)}	Tc=136°C, In DC	15	А
Peak One Cycle Non-Repetitive Surge Current	I _{FSM}	8.3ms, Half Sine pulse	250	А

Electrical Characteristics:

Characteristics	Symbol	Condition	Тур.	Max.	Units
Forward Voltage Drop *	V _{F1}	@ 15A, Pulse, T _J = 25 °C	0.85	0.92	V
	V _{F2}	@ 15A, Pulse, T _J = 125 °C	0.72	0.76	V
Reverse Current*	I _{R1}	@V _R = rated V _R T _J = 25 °C	0.0001	1.0	mA
	I _{R2}	$@V_R = rated V_R$ T _J = 125 °C	0.1	10	mA
Junction Capacitance	CJ	@V _R = 5.0 V, Tc=25℃ f _{SIG} = 1MHz	200	400	pF

* Pulse width < 300 $\mu s, \ duty \ cycle < 2\%$

- China Germany Korea Singapore United States
 - http://www.smc-diodes.com sales@ smc-diodes.com -



MBR15200S

RoHS HF

Thermal-Mechanical Specifications:

Characteristics	Symbol	Condition	Specification	Units
Junction Temperature	TJ	-	-55 to +175	°C
Storage Temperature	T _{stg}	-	-55 to +175	°C
Typical Thermal Resistance Junction to Case	$R_{ ext{ heta}JC}$	-	3.5	°C/W
Typical Thermal Resistance Junction to Ambient	$R_{ heta JA}$		70	°C/W
Approximate Weight	wt	-	0.08	g

Ratings and Characteristics Curves

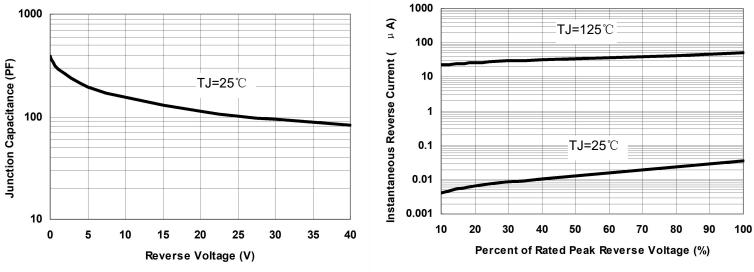


Fig.1-Typical Junction Capacitance

Fig.2-Typical Reverse Characteristics

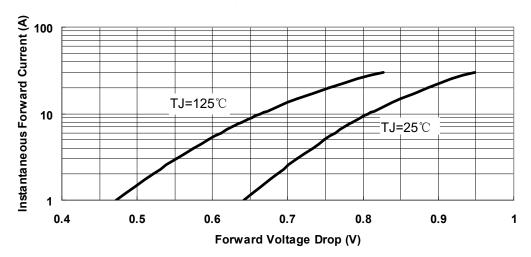


Fig.3-Typical Instantaneous Forward Voltage Characteristics

- China Germany Korea Singapore United States
 - http://www.smc-diodes.com sales@ smc-diodes.com



MBR15200S

Technical Data Data Sheet N1338, Rev. D



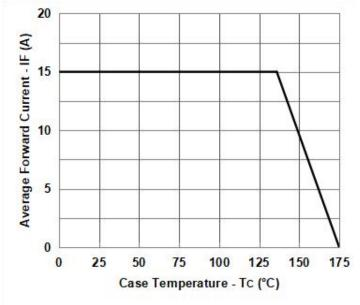
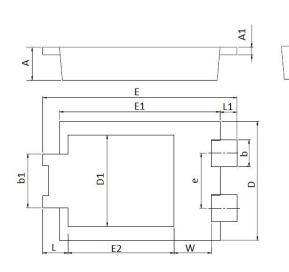


Fig.4 Forward Current Derating Curve

Mechanical Dimensions TO-277B



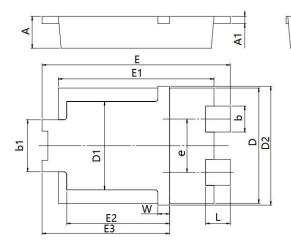
SYMBOL	Millimeters		Inches	
STNIDOL	Min.	Max.	Min.	Max.
А	0.95	1.25	0.037	0.049
A1	0.20	0.30	0.008	0.012
b	0.85	0.95	0.033	0.037
b1	1.70	1.90	0.067	0.075
D	3.88	4.08	0.153	0.161
D1	2.90	3.20	0.114	0.126
е	1.74	1.94	0.069	0.076
E	6.30	6.70	0.248	0.264
E1	5.28	5.48	0.208	0.216
E2	3.40	3.70	0.134	0.146
L	0.70	1.00	0.028	0.039
L1	0.41	0.71	0.016	0.028
W	1.10	1.40	0.043	0.055



MBR15200S

RoHS HF

Mechanical Dimensions TO-277B(New)



SYMBOL	Millimeters		Inc	hes
STWBOL	Min.	Max.	Min.	Max.
A	0.95	1.25	0.037	0.049
A1	0.20	0.30	0.008	0.012
b	0.85	0.95	0.033	0.037
b1	1.70	1.90	0.067	0.075
D	3.88	4.08	0.153	0.161
D1	2.90	3.20	0.114	0.126
D2	4.25	-	0.167	-
е	1.74	1.94	0.069	0.076
E	6.30	6.70	0.248	0.264
E1	5.28	5.48	0.208	0.216
E2	3.40	3.70	0.134	0.146
E3	4.20	4.60	0.165	0.181
L	0.65	1.05	0.025	0.041
W	0.25	0.55	0.010	0.022

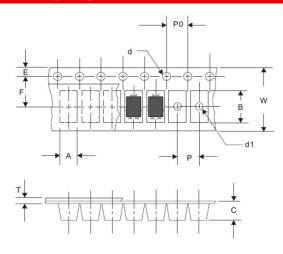
Notes: New Mechanical Dimensions is performed from date code 2236X.

Ordering Information

Device	Package	Shipping	
MBR15200S	TO-277B(Pb-Free)	5000pcs/ reel	
MBR15200STR	TO-277B(Pb-Free)	5000pcs/ reel	

For information on tape and reel specifications, including part orientation and tape sizes, please refer to our tape and reel packaging specification.

Carrier Tape Specification TO-277B



	E1	5.28	5.48	0.208	0.216
	E2	3.40	3.70	0.134	0.146
	E3	4.20	4.60	0.165	0.181
	L	0.65	1.05	0.025	0.041
	W	0.25	0.55	0.010	0.022
k	ing Diagra	am			
-		,	Where XXXX	X is YYWWL	

15

200

s

L

ΥY

WW

15200S XXXXX 0 п

Mar

= Forward Current (15A)

= Reverse Voltage (200V) = Package type

= Year

= Week = Lot Number

Cautions: Molding resin

Epoxy resin UL:94V-0

SYMBOL	Millimeters			
STIVIBOL	Min.	Max.		
A	4.28	4.48		
В	6.80	7.10		
С	1.30	1.50		
d	1.40	1.60		
d1	-	1.50		
E	1.65	1.85		
F	5.40	5.60		
Р	7.90	8.10		
P0	3.90	4.10		
Т	0.24	0.44		
W	11.70	12.30		

• China - Germany - Korea - Singapore - United States •

T

T

• http://www.smc-diodes.com - sales@ smc-diodes.com •



Technical Data Data Sheet N1338, Rev. D

MBR15200S

RoHS HF

DISCLAIMER:

1- The information given herein, including the specifications and dimensions, is subject to change without prior notice to improve product characteristics. Before ordering, purchasers are advised to contact the SMC Diode Solutions sales department for the latest version of the datasheet(s).

2- In cases where extremely high reliability is required (such as use in nuclear power control, aerospace and aviation, traffic equipment, medical equipment, and safety equipment), safety should be ensured by using semiconductor devices that feature assured safety or by means of users' fail-safe precautions or other arrangement.

3- In no event shall SMC Diode Solutions be liable for any damages that may result from an accident or any other cause during operation of the user's units according to the datasheet(s). SMC Diode Solution assumes no responsibility for any intellectual property claims or any other problems that may result from applications of information, products or circuits described in the datasheets.
4- In no event shall SMC Diode Solutions be liable for any failure in a semiconductor device or any secondary damage resulting from use at a value exceeding the absolute maximum rating.

5- No license is granted by the datasheet(s) under any patents or other rights of any third party or SMC Diode Solutions.
 6- The datasheet(s) may not be reproduced or duplicated, in any form, in whole or part, without the expressed written permission of SMC Diode Solutions.

7- The products (technologies) described in the datasheet(s) are not to be provided to any party whose purpose in their application will hinder maintenance of international peace and safety nor are they to be applied to that purpose by their direct purchasers or any third party. When exporting these products (technologies), the necessary procedures are to be taken in accordance with related laws and regulations..